OCALA ELECTRIC UTILITY OCALA, FLORIDA

FIRST REVISED SHEET NO. 19.0 CANCELS ORIGINAL SHEET NO. 19.0

## APPLICATION FOR INTERCONNECTION OF CUSTOMER-OWNED RENEWABLE GENERATION SYSTEMS

(IER) - Ten (10) kW or Less

1. Customer Information

TIER 2 - Greater than 10 kW and Less Than or Equal to 100 kW

TIER 3 - Greater than 100 kW and Less Than or Equal to Two (2) MW

Note: These customer-owned renewable generation system size limits may be subject to a cumulative enrollment limit on net-metering customers located in the area served by the City of Ocala Electric Utility. Please refer to the Ocala Electric Utility Net-Metering Rate Schedule.

Ocala Electric Utility customers who install customer-owned renewable generation systems (RGS) and desire to interconnect those facilities with the Ocala Electric Utility system are required to complete this application. When the completed application and fees are returned to Ocala Electric Utility, the process of completing the appropriate Tier 1, Tier 2 or Tier 3 Interconnection Agreement can begin. This application and copies of the Interconnection Agreements may be obtained at Ocala Electric Utility, located at 201 SE 3rd Street, Ocala, Florida 34471, or may be requested by email from OEU@ocalafl.org.

## Name: Aaron Melean Mailing Address: 4344 SW 56th Pl State: FL Zip Code: 34474 City: Ocala Phone Number: 9546511809 Alternate Phone Number: Email Address: aaronm@miamidade.gov Fax Number: Ocala Electric Utility Customer Account Number: 566887 - 247157 2. RGS Facility Information Facility Location: 4344 SW 56th PI, Ocala, FL 34474, US Ocala Electric Utility Customer Account Number: 566887 - 247157 RGS Manufacturer: Tesla Tesla Manufacturer's Address: 12832 S Frontrunner Blvd Draper, UT 84020 Reference or Model Number: T425S Powerwall+ 7.6 Serial Number: \_PV Module, 425W, 397 PTC, 40MM, Black Frame, MC4/MC4-EVO2, ZEP, 1000V

(Continued on Sheet No.19.1)

Effective: October 1, 2019

OCALA ELECTRIC UTILITY OCALA, FLORIDA (Continue from Sheet No. 19.0)

FIRST REVISED SHEET NO. 19.1 CANCELS ORIGINAL SHEET NO. 19.1

## 3. Facility Rating Information

Gross Power Rating: 7.60 kW ("Gross power rating" means the total manufacturer's A	C
nameplate generating capacity of an on-site customer-owned renewable generation system that will be	oe.
interconnected to and operate in parallel with Ocala Electric Utility's distribution facilities. For	
inverter-based systems, the AC nameplate generating capacity shall be calculated by multiplying the	
total installed DC nameplate generating capacity by 0.85 in order to account for losses during the conversion from DC to AC.)	ıe
Fuel or Energy Source: Solar/Photovoltaic	

4. Application Fee

The application fee is based on the Gross Power Rating and must be submitted with this application. The non-refundable application fee is \$375 for Tier 2 and \$750 for Tier 3 installations. There is no application fee for Tier 1 installations.

## 5. Interconnection Study Fee

Anticipated In- Service Date:

For Tier 3 installations, a deposit in the amount of the estimated costs of the study (to be determined at time of application) must be paid along with this application in addition to the application fee referenced in Article 4 above. This deposit will be applied toward the cost of an interconnection study. The customer will be responsible for the actual costs of the study. Should the actual cost of the study be less than the deposit, the difference will be refunded to the customer. Customer agrees to comply with all interconnection requirements identified in the interconnection study report.

## 6. Required Documentation

Prior to completion of the Interconnection Agreement, the following information must be provided to the Ocala Electric Utility by the customer.

- A. Documentation demonstrating that the installation complies with (or most current version at time of inspection approval):
  - IEEE 1547 (2018) Standard for Interconnecting Distributed Resources with Electric Power Systems.
  - 2. IEEE 1547.1 (2005) Standard Conformance Test Procedures for Equipment Interconnecting Distributed Resources with Electric Power Systems.
  - 3. UL 1741 (2010) Inverters, Converters, Controllers and Interconnection System Equipment for Use with Distributed Energy Resources.

(Continued on Sheet No. 19.2)

Effective: October 1, 2019

OCALA ELECTRIC UTILITY OCALA, FLORIDA (Continued from Sheet No. 19.1)

FIRST REVISED SHEET NO. 19.2 CANCELS ORIGINAL SHEET NO. 19.2

Effective: October 1, 2019

B. Documentation that the customer-owned renewable generation has been inspected and approved by local code officials prior to its operation in parallel with the Ocala Electric Utility system to ensure compliance with applicable local codes. OEU will also require proof of commission testing by a qualified 3<sup>rd</sup> party testing company (not affiliated in any way with the manufacturer, vendor or installation contractor), for compliance with all required and applicable codes, standards, and interconnection study requirements, prior to setting of OEU metering equipment.

C. Proof of insurance in the amount of:

Tier 1 - \$100,000.00

Tier 2 - \$1,000,000.00

Tier 3 - \$2,000,000.00

Customer

By: Utility Account Holder
(Print Name) AARON MELETY

Date: 11/29/23

Geren Mer

OCALA ELECTRIC UTILITY OCALA, FLORIDA

FIRST REVISED SHEET NO. 20.0 CANCELS ORIGINAL SHEET NO. 20.0

## **Tri-Party Net-Metering Power Purchase Agreement**

This Tri-Party Net-Metering Power Purchase Agreement (this "Agreement") is entered into this
day of 8/22/2023, 20, by and between the Florida Municipal Power Agency, a
governmental joint action agency created and existing under the laws of the State of Florida
(hereinafter "FMPA"), the City of Ocala doing business as Ocala Electric Utility, a body politic
(hereinafter "OEU"), and Aaron Melean , a retail
electric customer of OEU (hereinafter "Customer").

## Section 1. Recitals

- 1.01. OEU and Customer have executed OEU's Standard Interconnection Agreement for a Customer-Owned Renewable Generation System (RGS) pursuant to which OEU has agreed to permit interconnection of Customer's renewable generation to OEU's electric system at Customer's presently-metered location, and Customer has agreed to deliver excess electric energy generated by Customer's Renewable Generation System to OEU's electric distribution system;
- 1.02. The City of Ocala and FMPA have entered into the All-Requirements Power Supply Contract, dated as of May 1, 1986, (hereinafter the "ARP Contract") pursuant to which the City of Ocala has agreed to purchase and receive, and FMPA has agreed to sell and supply OEU with all energy and capacity necessary to operate the OEU electric system, which limits OEU's ability to directly purchase excess energy from customer-owned renewable generation.
- 1.03. In order to promote the development of small customer-owned renewable generation by permitting OEU to allow its customers to interconnect with OEU's electric system and to allow OEU's electric customers to offset their electric consumption with customer-owned renewable generation, FMPA, in accordance with the terms and conditions of this agreement, has agreed to purchase excess customer-owned generation from OEU's electric customers interconnected to OEU's electric system.

NOW THEREFORE, for and in consideration of the mutual covenants and agreements set forth herein, the Parties covenant and agree as follows:

## Section 2. Interconnection

2.01. Customer shall not begin parallel operations with the OEU electric distribution system until Customer has executed OEU's electric Standard Interconnection Agreement for Small Customer-Owned Renewable Generation and is in compliance with all terms and conditions

OEU requires that the customer install and operate the RGS in accordance with all applicable safety codes and standards. OEU shall establish and enforce terms and conditions of operation and disconnection of all interconnected customer-owned renewable generation as it relates to the effect of the RGS on OEU's electric distribution system.

(Continued on Sheet No. 20.1)

Issued by: Michael Poucher, P.E. Electric Utility Director

OCALA ELECTRIC UTILITY OCALA, FLORIDA (Continued from Sheet No. 20.0)

FIRST REVISED SHEET NO. 20.1 CANCELS ORIGINAL SHEET NO. 20.1

## Section 3. Metering

3.01 In accordance with the OEU's Standard Interconnection Agreement for Customer-Owned Renewable Generation, OEU shall install metering equipment at the point of delivery capable of recording two separate kWh meter readings: (1) the flow of electricity from OEU to the Customer (Delivered), and (2) the flow of excess electricity from the Customer to OEU. OEU shall take meter readings on the same cycle as the otherwise applicable rate schedule.

## Section 4. Purchase of Excess Customer-Owned Renewable Generation

- 4.01. Customer-owned renewable generation shall be first used for Customer's own load and shall offset Customer's demand for OEU's electricity. All electric power and energy delivered by OEU to Customer shall be received and paid for by Customer to OEU (Received) pursuant to the terms, conditions and rates of the OEU otherwise applicable rate schedule.
- 4.02. Excess customer-owned renewable generation shall be delivered to the OEU Electric distribution system. For purposes of this Agreement, the term "excess customer-owned renewable generation" means any kWh of electrical energy produced by the customer-owned renewable generation system that is not consumed by Customer and is delivered to the OEU electric distribution system. FMPA agrees to purchase and receive, and Customer agrees to sell and deliver, all excess customer-owned renewable generation at the energy rate established by FMPA, which shall be calculated in accordance with Schedule A. Excess customer-owned renewable generation shall be purchased in the form of a credit on Customer's monthly energy consumption bill from OEU.
- 4.03. In the event that a given monthly credit for excess customer-owned renewable generation exceeds the total billed amount for Customer's consumption in any corresponding month, then the excess credit shall be applied to the subsequent month's bill. Excess energy credits produced pursuant to the preceding sentence shall accumulate and be used to offset Customer's energy consumption bill for a period of not more than twelve (12) months. At the end of each calendar year, any unused excess energy credits shall be paid by OEU to the Customer in accordance with the OEU Electric Net-Metering Service Rate Schedule.

(Continued on Sheet No. 20.2)

Issued by: Michael Poucher, P.E.
Electric Utility Director

OCALA ELECTRIC UTILITY OCALA, FLORIDA (Continued from Sheet No. 20.1)

FIRST REVISED SHEET NO. 20.2 CANCELS ORIGINAL SHEET NO. 20.2

- 4.04. FMPA and OEU shall not be required to purchase or receive excess customer-owned renewable generation, and may require Customer to interrupt or reduce production of customer-owned renewable generation, (a) when necessary in order to construct, install, maintain, repair, replace, remove, investigate, or inspect any OEU equipment or part of OEU's system; or (b) if either FMPA or OEU determine, in their sole judgment, that curtailment, interruption, or reduction is necessary because of emergencies, forced outages, force majeure, or compliance with any applicable electric code or standard.
- 4.05. Customer acknowledges that its provision of electricity to OEU hereunder is on a first-offered, first-accepted basis and subject to diminution and/or rejection in the event the total amount of electricity delivered to OEU pursuant to the Net-Metering Service Rate Schedule (as filed with the Florida Public Service Commission), from all participating OEU customers, exceeds two and one-half percent (2.5%) of the aggregate customer peak demand on the OEU electric system.

## Section 5. Renewable Energy Credits

- 5.01. Customer shall offer FMPA a first right of refusal before selling or granting to any third party the right to the Green Attributes associated with its customer-owned renewable generation that is interconnected to OEU electric distribution system. The term "Green Attributes" shall include any and all credits, certificates, benefits, environmental attributes, emissions reductions, offsets, and allowances, however entitled, attributable to the generation of electricity from the customer-owned-renewable generation and its displacement of conventional energy generation.
- 5.02. Any additional meter(s) installed to measure total renewable electricity generated by the Customer for the purposes of measuring Green Attributes, including and renewable energy certificates (or similarly titled credits for renewable energy generated), shall be installed at the expense of the Customer, unless determined otherwise during negotiations for the sale of the Customer's credits to FMPA.

## Section 6. Term and Termination

- 6.01. This Agreement shall become effective upon execution by all Parties, and shall remain in effect thereafter on a month-to-month basis until terminated by any Party upon thirty (30) days written notice to all other Parties.
- 6.02. This Agreement shall terminate immediately and without notice upon: (a) termination of the electric distribution service by OEU or (b) failure by Customer to comply with any of the terms and conditions of this Agreement or OEU's Standard Interconnection Agreement for Customer-Owned Renewable Generation.

(Continued on Sheet No. 20.3)

Issued by: Michael Poucher, P.E. Electric Utility Director

OCALA ELECTRIC UTILITY OCALA, FLORIDA (Continued from Sheet No. 20.2)

FIRST REVISED SHEET NO. 20.3 CANCELS ORIGINAL SHEET NO. 20.3

## Section 7. Miscellaneous Provisions

7.01. Assignment It is understood and agreed that no party may transfer, sell, mortgage, pledge, hypothecate, convey, designate, or otherwise assign this Agreement, or any interest herein or any rights or obligations hereunder, in whole or in part, either voluntarily or by operation of law, (including, without limitation, by merger, consolidation, or otherwise), without the express written consent of the other parties (and any such attempt shall be void), which consent shall not be unreasonably withheld. Subject to the foregoing, this Agreement shall inure to the benefit of and be binding upon the parties and their respective successors and permitted assigns.

7.02 Amendment. It is understood and agreed that FMPA and OEU reserve the right, on no less than an annual basis, to change any of the terms and conditions, including pricing, in this Agreement on sixty (60) days advance written notice. FMPA and OEU may make such changes on an immediate basis in the event any applicable law, rule, regulation or court order requires them. In such event, FMPA and OEU will give Customer as much notice as reasonably possible under the circumstances.

7.03. <u>Indemnification</u>. To the fullest extent permitted by laws and regulations, and in return for adequate, separate consideration, Customer shall defend, indemnify, and hold harmless FMPA and OEU, their officers, directors, agents, guests, invitees, and employees from and against all claims, damages, losses to persons or property, whether direct, indirect, or consequential (including but not limited to fees and charges of attorneys, and other professionals and court and arbitration costs) arising out of, resulting from, occasioned by, or otherwise caused by the operation or misoperation of the customer-owned renewable generation, or the acts or omissions of any other person or organization directly or indirectly employed by the Customer to install, furnish, repair, replace or maintain the customer-owned renewable generation system, or anyone for whose acts any of them may be liable.

7.04. Governing Law. The validity and interpretation of this Agreement and the rights and obligations of the parties shall be governed and construed in accordance with the laws of the State of Florida without regard for any conflicts of law provisions that might cause the law of other jurisdictions to apply. All controversies, claims, or disputes arising out of or related to this Agreement or any agreement, instrument, or document contemplated hereby, shall be brought exclusively in the County or Circuit Court for Marion County, Florida, or the United States District Court sitting in Marion County, Florida, as appropriate.

(Continued on Sheet No. 20.4)

Effective: October 1, 2019

OCALA ELECTRIC UTILITY OCALA, FLORIDA (Continued from Sheet No. 20.3)

FIRST REVISED SHEET NO. 20.4 CANCELS ORIGINAL SHEET NO. 20.4

- 7.05. Enforcement of Agreement. In the event that either party is required to enforce this Agreement by court proceedings or otherwise, the prevailing party shall be entitled to recover all fees and costs incurred, including reasonable attorney's fees and costs for trial, alternative dispute resolution, and/or appellate proceedings.
- 7.06. <u>Severability</u>. To the extent any provision of this Agreement is prohibited by or invalid under applicable law, such provision shall be ineffective to the extent of such prohibition or invalidity, without invalidating the remainder of such provision or the remaining provisions of this Agreement.
- 7.07. Third Party Beneficiaries and Sovereign Immunity. This Agreement is solely for the benefit of FMPA, OEU, and Customer and no right nor shall any cause of action accrue upon or by reason, to or for the benefit of any third party not a formal party to this Agreement. Nothing in this Agreement, expressed or implied, is intended or shall be construed to confer upon any person or corporation other than FMPA, OEU, or Customer, any right, remedy, or claim under or by reason of this Agreement or any of the provisions or conditions of this Agreement; and, all provisions, representations, covenants, and conditions contained in this Agreement shall inure to the sole benefit of and be binding upon FMPA, OEU, and Customer and their respective representatives, successors, and assigns. Further, no term or condition contained in this Agreement shall be construed in any way as a waiver by either FMPA or OEU of the sovereign immunity applicable to either or both of them as established by Florida Statutes, 768.28.

(Continued on Sheet No. 20.5)

Effective: October 1, 2019

OCALA ELECTRIC UTILITY OCALA, FLORIDA (Continued from Sheet No. 20.4)

FIRST REVISED SHEET NO. 20.5 CANCELS ORIGINAL SHEET NO. 20.5

**IN WITNESS WHEREOF**, Customer and OEU have executed this Agreement the day and year first above written.

City of Ocala Electric Utility	Florida Municipal Power Agency
By: Janie Mitchell	By: Oocusigned by:
Title: CFO	Title: VP of IT/OT and System Ops
Date:10/15/2024	Date: 10/15/2024
Customer By: Aaron Melean Dai (Priot Name) (Signature)	te: 11/29/23
Customer's City of Ocala Electric Utility Account	nt Number: 566887 247157
Approved as to form and legality:	
Docusioned by: William E. Sexten	
William E. Sexton, Esq.	
City Attorney	

(Continued on Sheet No. 20.6)

Effective: October 1, 2019

OCALA ELECTRIC UTILITY OCALA, FLORIDA (Continued from Sheet No. 20.5) FIRST REVISED SHEET NO. 20.6 CANCELS ORIGINAL SHEET NO. 20.6

## Tri-Party Net-Metering Power Purchase Agreement Schedule A

## I. All-Requirements Project Calculation of Excess Customer-Owned Renewable Generation Credit

a) FMPA shall pay OEU for the excess kWh energy delivered by customer-owned renewable generation to OEU's electric system. Every month, OEU shall determine the total kWh of customer-owned renewable generation that is delivered to OEU's electric system, and shall send the information to FMPA as soon as it becomes available, but no later than the second working day of every month. FMPA will then provide a monthly payment to OEU in the form of a credit on the ARP power bill for the excess energy delivered to the distribution grid. The ARP Renewable Generation Credit will be calculated as follows:

ARP Renewable Generation Credit = Quarterly Energy Rate \* Monthly kWh of excess customer-owned renewable generation

Quarterly Energy Rate = 3 month average of ARP energy rate. FMPA will update the Quarterly Energy Rate every April 1, July 1, October 1 and January 1.

b) As part of the monthly bill adjustment, FMPA will also increase OEU's kWh billing amount by the same kWh amount as the customer-owned renewable generation purchased by FMPA. This adjustment is necessary because excess customer generation that flows onto OEU's electric system has been purchased by FMPA, but will remain on OEU's electric system and be used by OEU to meet its other customers' electric needs. As a result, OEU's monthly ARP bill will be adjusted accordingly to reflect FMPA's subsequent sale of this energy to OEU.

## II. Payment for Unused Excess Energy Credits

- a) Monthly excess energy credits shall accumulate and be used to offset the Customer's following month energy consumption bill for a period of not more than twelve (12) months.
- b) At the end of each calendar year, OEU shall pay the Customer for any unused excess energy credits in accordance with the OEU Electric Net-Metering Service Rate Schedule.

Issued by: Michael Poucher, P.E. Effective: October 1, 2019
Electric Utility Director

OCALA ELECTRIC UTILITY OCALA, FLORIDA

FIRST REVISED SHEET NO. 21.0 CANCELS ORIGINAL SHEET NO. 21.0

## Tier 1 – Standard Interconnection Agreement Customer-Owned Renewable Generation System

This Agreement is made and e	entered into this	day of 8/22/2023	, 20	, by and
between Aaron Melean		_, (hereinafter called "C	Customer")	, located at
4344 SW 56th PI in	Ocala	, Florida, and 1	the City of	Ocala doing
business as Ocala Electric Uti	lity (hereinafter ca	illed OEU), a body poli	itic. Custor	ner and OEU
shall collectively be called the	"Parties". The phy	sical location/premise v	where the in	terconnection
is taking place: 4344 SW 56th Pl, Oca	ia, FL 34474, US			

## WITNESSETH

Whereas, a Tier 1 Renewable Generation System (RGS) is an electric generating system that uses one or more of the following fuels or energy sources: hydrogen, biomass, solar energy, geothermal energy, wind energy, ocean energy, waste heat, or hydroelectric power as defined in Section 377.803, Florida Statutes, rated at no more than ten (10) kilowatts (10 kW) alternating current (AC) power output and is primarily intended to offset part or all of the Customer's current electric requirements; and

Whereas, OEU operates an electric system serving the City of Ocala; and

Whereas, Customer has made a written Application to OEU, a copy being attached hereto, to interconnect its RGS with OEU' electrical supply grid at the location identified above; and

Whereas, the City of Ocala and the Florida Municipal Power Agency (hereinafter called "FMPA") have entered into the All-Requirements Power Supply Contract pursuant to which the City of Ocala has agreed to purchase and receive, and FMPA has agreed to sell and supply OEU with all energy and capacity necessary to operate the OEU electric system, which limits OEU' ability to directly purchase excess energy from customer-owned renewable generation; and

Whereas, in order to promote the development of small customer-owned renewable generation by permitting OEU to allow its customers to interconnect with OEU's electric system and to allow OEU customers to offset their electric consumption with customer-owned renewable generation, FMPA, in accordance with the terms and conditions of this agreement, has agreed to purchase excess customer-owned generation from OEU customers interconnected to OEU's electric system; and

Whereas, the OEU desires to provide interconnection of a RGS under conditions which will insure the safety of OEU customers and employees, reliability and integrity of its distribution system;

**NOW, THEREFORE**, for and in consideration of the mutual covenants and agreements herein set forth, the parties hereto covenant and agree as follows:

(Continued on Sheet No. 21.1)

Effective: October 1, 2019

OCALA ELECTRIC UTILITY OCALA, FLORIDA (Continued from Sheet No. 21.0) FIRST REVISED SHEET NO. 21.1 CANCELS ORIGINAL SHEET NO. 21.1

- 1. The Customer shall be required to enter into a Tri-Party Net-Metering Purchase Power Agreement with FMPA and the City of Ocala Electric Utility (OEU).
- 2. "Gross power rating" (GPR) means the total manufacturer's AC nameplate generating capacity of an on-site customer-owned renewable generation system that will be interconnected to and operate in parallel with OEU's distribution facilities. For inverter-based systems, the GPR shall be calculated by multiplying the total installed DC nameplate generating capacity by 0.85 in order to account for losses during the conversion from DC to AC.
- 3. This agreement is strictly limited to cover a Tier 1 RGS as defined above. It is the Customer's responsibility to notify OEU of any change to the GPR of the RGS by submitting a new application for interconnection specifying the modifications at least 30 days prior to making the modifications. Increase in GPR above the ten kilowatt (10 kW) limit would necessitate entering into a new agreement at either Tier 2 or Tier 3 which may impose additional requirements on the Customer. In no case does the Tier 1, Tier 2 or Tier 3 agreement cover increases in GPR above two megawatts (2MW).
- 4. The RGS GPR must not exceed 90 percent (90%) of the Customer's OEU calculated distribution service rating at the Customer's location (including shared electric facilities). If the GPR does exceed the 90 percent (90%) limit, the Customer shall be responsible to pay the cost of upgrades to the distribution facilities required to accommodate the GPR capacity and ensure the 90 percent (90%) threshold is not breached. OEU will not allow a RGS GPR greater than required to offset the customer's annual kWh energy consumption (based on customer's historical consumption data or by means of estimated usage of similar type of service as determined by OEU).
- 5. The Customer shall not be required to pay any special fees due solely to the installation of the RGS.
- 6. The Customer shall fully comply with OEU's Design Standards following NEC standards as those documents may be amended or revised by OUS from time to time.
- 7. The Customer certifies that its installation, its operation and its maintenance shall be in compliance with the following standards (or most current version at time of inspection approval):
  - a. IEEE-1547 (2018) Standard for Interconnecting Distributed Resources with Electric Power System;
  - b. IEEE-1547.1 (2005) Standard Conformance Test Procedures for Equipment Interconnection Distributed Resources with Electric Power Systems;
  - c. UL-1741 (2010) Inverters, Converters, Controllers and Interconnection System Equipment for Use with Distributed *Energy Resources*.
  - d. The National Electric Code, state and/or local building codes, mechanical codes and/or electrical codes:
  - e. The manufacturer's installation, operation and maintenance instructions.

(Continued to Sheet No. 21.2)

Effective: October 1, 2019

OCALA ELECTRIC UTILITY
OCALA, FLORIDA
(Continued from Sheet No. 21.1)

FIRST REVISED SHEET NO. 21.2 CANCELS ORIGINAL SHEET NO. 21.2

- 8. The Customer is not precluded from contracting for the lease, operation or maintenance of the RGS with a third party. Such lease may not provide terms or conditions that provide for any payments under the agreement to any way indicate or reflect the purchase of energy produced by the RGS. Customer shall not enter into any lease agreement that results in the retail purchase of electricity; or the retail sale of electricity from the customer-owned renewable generation. Notwithstanding this restriction, in the event that Customer is determined to have engaged in the retail purchase of electricity from a party other than OEU, then Customer shall be in breach of this Agreement and may be subject to the jurisdiction of the Florida Public Service Commission and to fines/penalties.
- 9. The Customer shall provide a copy of the manufacturer's installation, operation and maintenance instructions to OEU. If the RGS is leased to the Customer by a third party, or if the operation or maintenance of the RGS is to be performed by a third party, the lease and/or maintenance agreements and any pertinent documents related to these agreements shall be provided to OEU.
- 10. Prior to commencing parallel operation with OEU's electric system, Customer shall have the RGS inspected and approved by the appropriate code authorities having jurisdiction. Customer shall provide a copy of this inspection and approval to OEU.
- 11. The Customer agrees to permit OEU, if it should so choose, to inspect the RGS and its component equipment and the documents necessary to ensure compliance with this Agreement both before and after the RGS goes into service and to witness the initial testing of the RGS equipment and protective apparatus. OEU will provide Customer with as much notice as reasonably possible, either in writing, email, facsimile or by phone as to when OEU may conduct inspections and or document review. Upon reasonable notice, or at any time without notice in the event of an emergency or hazardous condition, Customer agrees to provide OEU access to the Customer's premises for any purpose in connection with the performance of the obligations required by this Agreement or, if necessary, to meet OEU's legal obligation to provide service to its customers. At least ten (10) business days prior to initially placing the customer-owned renewable generation system in service, Customer shall provide written notification to OEU advising of the date and time at which Customer intends to place the system in service, and OEU shall have the right to have personnel present on the in-service date in order to ensure compliance with the requirements of this Agreement.

(Continued on Sheet No. 21.3)

Issued by: Michael Poucher, P.E. Effective: October 1, 2019
Electric Utility Director

OCALA ELECTRIC UTILITY OCALA, FLORIDA (Continued from Sheet No. 21.2)

FIRST REVISED SHEET NO. 21.3 CANCELS ORIGINAL SHEET NO. 21.3

- 12. The Customer's RGS must have an appropriately sized grid-tie inverter system that includes applicable protective systems. Customer certifies that the RGS equipment includes an OEU interactive inverter or interconnection system equipment that ceases to interconnect with the OEU system upon a loss of OEU's electric power. The inverter shall be considered certified for interconnected operation if it has been submitted by a manufacturer to a nationally recognized testing laboratory (NRTL) to comply with UL 1741. The NRTL shall be approved by the Occupational Safety & Health Administration (OSHA).
- 13. If Customer adds another RGS that (i) utilizes the same OEU interactive inverter for both systems, or (ii) utilizes a separate OEU interactive inverter for each system, Customer shall provide OEU with sixty (60) days advance written notice of the addition.
- 14. The Customer shall not energize the OEU system when OEU's system is deenergized. The Customer shall cease to energize the OEU system during a faulted condition on the OEU system and/or upon any notice from OEU that the deenergizing of Customer's RGS equipment is necessary. The Customer shall cease to energize the OEU system prior to automatic or non-automatic reclosing of OEU's protective devices. There shall be no intentional islanding, as described in IEEE 1547, between the Customer's and OEU' systems.
- 15. The Customer is responsible for the protection of its generation equipment, inverters, protection devices, and other system components from damage from the normal and abnormal operations that occur on OEU system in delivering and restoring system power. Customer agrees that any damage to any of its property, including, without limitation, all components and related accessories of its RGS system, due to the normal or abnormal operation of OEU system, is at Customer's sole risk and expense. Customer is also responsible for ensuring that the customer-owned renewable generation equipment is inspected, maintained, and tested regularly in accordance with the manufacturer's instructions to ensure that it is operating correctly and safely.
- 16. The Customer must install, at their expense, a manual disconnect switch of the visible load break type to provide a separation point between the AC power output of the customer-owned renewable generation system and any Customer wiring connected to OEU's system, such that back feed from the customer-owned renewable generation system to OEU's system cannot occur when the switch is in the open position. The manual disconnect switch shall be mounted separate from the meter socket on an exterior surface adjacent to the meter. The switch shall be readily accessible to OEU and capable of being locked in the open position with an OEU padlock. When locked and tagged in the open position by OEU, this switch will be under the control of OEU.

(Continued on Sheet No. 21.4)

OCALA ELECTRIC UTILITY OCALA, FLORIDA (Continued from Sheet No. 21.3)

FIRST REVISED SHEET NO. 21.4 CANCELS ORIGINAL SHEET NO. 21.4

- 17. Subject to an approved inspection, including installation of acceptable disconnect switch, this Agreement shall be executed by OEU within thirty (30) calendar days of receipt of a completed application. Customer must execute this Agreement and return it to OEU at least thirty (30) calendar days prior to beginning parallel operations with OEU's electric system, subject to the requirements of Section 18, below, and within one (1) year after OEU executes this Agreement.
- 18. Once OEU has received Customer's written documentation that the requirements of this Agreement have been met, all agreements and documentation have been received and the correct operation of the manual switch has been demonstrated to an OEU representative, OEU will, within fifteen (15) business days, send written notice that parallel operation of the RGS may commence.
- 19. OEU requires the Customer to maintain general liability insurance for personal injury and property damage in the amount of not less than one hundred thousand dollars (\$100,000.00).
- 20. OEU will furnish, install, own and maintain metering equipment capable of measuring the flow of kilowatt-hours (kWh) of energy. The Customer's service associated with the RGS will be metered to measure the energy delivered by OEU to Customer, and measure the energy delivered by Customer to OEU. Customer agrees to provide safe and reasonable access to the premises for installation, maintenance and reading of the metering and related equipment. The Customer shall not be responsible for the cost of the installation and maintenance of the metering equipment necessary to measure the energy delivered by the Customer to OEU.
- 21. The Customer shall be solely responsible for all legal and financial obligations arising from the design, construction, installation, operation, maintenance and ownership of the RGS.
- 22. The Customer must obtain all permits, inspections and approvals required by applicable jurisdictions with respect to the generating system and must use a licensed, bonded and insured contractor to design and install the generating system. The Customer agrees to provide OEU with a copy of the local building code official inspection and certification of installation. The certification shall reflect that the local code official has inspected and certified that the installation was permitted, has been approved, and has met all electrical and mechanical qualifications.

(Continued on Sheet No. 21.5)

Issued by: Michael Poucher, P.E. Effective: October 1, 2019
Electric Utility Director

OCALA ELECTRIC UTILITY OCALA, FLORIDA (Continued from Sheet No. 21.4) FIRST REVISED SHEET NO. 21.5 CANCELS ORIGINAL SHEET NO. 21.5

- 23. In no event shall any statement, representation, or lack thereof, either express or implied, by OEU, relieve the Customer of exclusive responsibility for the Customer's system. Specifically, any OEU inspection of the RGS shall not be construed as confirming or endorsing the system design or its operating or maintenance procedures or as a warranty or guarantee as to the safety, reliability, or durability of the RGS. OEU's inspection, acceptance, or its failure to inspect shall not be deemed an endorsement of any RGS equipment or procedure. Further, as set forth in Sections 15 and 26 of this Agreement, Customer shall remain solely responsible for any and all losses, claims, damages and/or expenses related in any way to the operation or misoperation of its RGS equipment.
- 24. Notwithstanding any other provision of this Interconnection Agreement, OEU, at its sole and absolute discretion, may isolate the Customer's system from the distribution grid by whatever means necessary, without prior notice to the Customer. To the extent practical, however, prior notice shall be given. The system will be reconnected as soon as practical once the conditions causing the disconnection cease to exist. OEU shall have no obligation to compensate the Customer for any loss of energy during any and all periods when Customer's RGS is operating at reduced capacity or is disconnected from OEU' electrical distribution system pursuant to this Interconnection Agreement. Typical conditions which may require the disconnection of the Customer's system include, but are not limited to, the following:
  - a. OEU system emergencies, forced outages, uncontrollable forces or compliance with prudent electric OEU practice.
  - b. When necessary to investigate, inspect, construct, install, maintain, repair, replace or remove any OEU equipment, any part of OEU's electrical distribution system or Customer's generating system.
  - c. Hazardous conditions existing on OEU's system due to the operation of the Customer's generation or protective equipment as determined by OEU.
  - d. Adverse electrical affects (such as power quality problems) on the electrical equipment of OEU's other electric consumers caused by the Customer's generation as determined by OEU.
  - e. When Customer is in breach of any of its obligations under this Interconnection Agreement or any other applicable policies and procedures of OEU.
  - f. When the Customer fails to make any payments due to OEU by the due date thereof.
- 25. Upon termination of services pursuant to this Agreement, OEU shall open and padlock the manual disconnect switch and remove any additional metering equipment related to this Agreement. At the Customer's expense, within thirty (30) working days following the termination, the Customer shall permanently isolate the RGS and any associated equipment from OEU's electric supply system, notify OEU that the isolation is complete, and coordinate with OEU for return of OEU's lock.

(Continued to Sheet No. 21.6)

Effective: October 1, 2019

OCALA ELECTRIC UTILITY OCALA, FLORIDA (Continued from Sheet No. 21.5)

FIRST REVISED SHEET NO. 21.6 CANCELS ORIGINAL SHEET NO. 21.6

- 26. To the fullest extent permitted by law, and in return for adequate, separate consideration, Customer shall indemnify, defend and hold harmless OEU, any and all of their members of its governing bodies, and its officers, agents, and employees for, from and against any and all claims, demands, suits, costs of defense, attorneys fees, witness fees of any type, losses, damages, expenses, and liabilities, whether direct, indirect or consequential, related to, arising from, or in any way connected with:
  - a. Customer's design, construction, installation, inspection, maintenance, testing or operation of Customer's generating system or equipment used in connection with this Interconnection Agreement, irrespective of any fault on the part of OEU.
  - b. The interconnection of Customer's generating system with, and delivery of energy from the generating system to, OEU's electrical distribution system, irrespective of any fault on the part of OEU.
  - c. The performance or nonperformance of Customer's obligations under this Interconnection Agreement or the obligations of any and all of the members of Customer's governing bodies and its officers, agents, contractors (and any subcontractor or material supplier thereof) and employees.

Customer's obligations under this Section shall survive the termination of this Interconnection Agreement.

- 27. Customer shall not have the right to assign its benefits or obligations under this Agreement without OEU's prior written consent and such consent shall not be unreasonably withheld. If there is a change in ownership of the RGS, Customer shall provide written notice to OEU at least thirty (30) days prior to the change in ownership. The new owner will be required to assume, in writing, the Customer's rights and duties under this Agreement, or execute a new Standard Interconnection Agreement. The new owner shall not be permitted to net meter or begin parallel operations until the new owner assumes this Agreement or executes a new Agreement.
- 28. This Agreement supersedes all previous agreements and representations either written or verbal heretofore made between OEU and Customer with respect to matters herein contained. This Agreement, when duly executed, constitutes the only Agreement between parties hereto relative to the matters herein described. This Agreement shall continue in effect from year to year until either party gives sixty (60) days' notice of its intent to terminate this Agreement.

(Continued on Sheet No. 21.7)

Effective: October 1, 2019

OCALA ELECTRIC UTILITY OCALA, FLORIDA (Continued from Sheet No. 21.6)

FIRST REVISED SHEET NO. 21.7 CANCELS ORIGINAL SHEET NO. 21.7

29. This Agreement shall be governed by and construed and enforced in accordance with the laws, rules and regulations of the State of Florida and OEU's tariff as it may be modified, changed, or amended from time to time, including any amendments modification or changes to OEU's Net-Metering Service Rate Schedule, the schedule applicable to this Agreement. The Customer and OEU agree that any action, suit, or proceeding arising out of or relating to this Interconnection Agreement shall be initiated and prosecuted in the state court of competent jurisdiction located in Marion County, Florida, and OEU and the Customer irrevocably submit to the jurisdiction and venue of such court. To the fullest extent permitted by law, each Party hereby irrevocably waives any and all rights to a trial by jury and covenants and agrees that it will not request a trial by jury with respect to any legal proceeding arising out of or relating to this Interconnection Agreement.

None of the provisions of this Interconnection Agreement shall be considered waived by either Party except when such waiver is given in writing. No waiver by either Party of any one or more defaults in the performance of the provisions of this Interconnection Agreement shall operate or be construed as a waiver of any other existing or future default or defaults. If any one or more of the provisions of this Interconnection Agreement or the applicability of any provision to a specific situation is held invalid or unenforceable, the provision shall be modified to the minimum extent necessary to make it or its application valid and enforceable, and the validity and enforceability of all other provisions of this Interconnection Agreement and all other applications of such provisions shall not be affected by any such invalidity or unenforceability. This Interconnection Agreement does not govern the terms and conditions for the delivery of power and energy to non-generating retail customers of OEU's electrical distribution system.

- 30. This Agreement incorporates by reference the terms of the tariff filed with the Florida Public Service Commission by OEU, including OEU's Net-Metering Service Rate Schedule, and associated technical terms and abbreviations, general rules and regulations and standard electric service requirements (as may be applicable) are incorporated by reference, as amended from time to time. To the extent of any conflict between this Agreement and such tariff, the tariff shall control.
- 31. OEU and Customer recognize that the Florida Statutes and/or the Florida Public Service Commission Rules, including those directly addressing the subject of this Agreement, may be amended from time to time. In the event that such statutes and/or rules are amended that affect the terms and conditions of this Agreement, OEU and Customer agree to supersede and replace this Agreement with a new Interconnection Agreement, which complies with the amended statutes/rules.

(Continued on Sheet No. 21.8)

Effective: October 1, 2019

OCALA ELECTRIC UTILITY OCALA, FLORIDA (Continued from Sheet No. 21.7)

FIRST REVISED SHEET NO. 21.8 CANCELS ORIGINAL SHEET NO. 21.8

- 32. Customer acknowledges that its provision of electricity to OEU hereunder is on a first-offered, first-accepted basis and subject to diminution and/or rejection in the event the total amount of electricity delivered to OEU pursuant to the OEU's Net-Metering Service Rate Schedule, (as filed with the Florida Public Service Commission), from all participating OEU customers, exceeds two and one-half percent (2.5%) of the aggregate customer peak demand on the OEU system.
- 33. This Agreement is solely for the benefit of OEU and Customer and no right nor any cause of action shall accrue upon or by reason, to or for the benefit of any third party not a formal party to this Agreement. Nothing in this Agreement, expressed or implied, is intended or shall be construed to confer upon any person or corporation other than OEU or Customer, any right, remedy, or claim under or by reason of this Agreement or any of the provisions or conditions of this Agreement; and, all provisions, representations, covenants, and conditions contained in this Agreement shall inure to the sole benefit of and be binding upon OEU and Customer and their respective representatives, successors, and assigns. Further, no term or condition contained in this Agreement shall be construed in any way as a waiver by OEU of the sovereign immunity applicable to OEU as established by Florida Statutes, 768.28.

Issued by: Michael Poucher, P.E. Electric Utility Director

OCALA ELECTRIC UTILITY OCALA, FLORIDA (Continued from Sheet No. 21.8)

FIRST REVISED SHEET NO. 21.9 CANCELS ORIGINAL SHEET NO. 21.9

**IN WITNESS WHEREOF**, Customer and OEU have executed this Agreement the day and year first above written.

City of Ocala Electric Utility:	Customer:
By:	By: Utility Account Holder AARD MELEAN
Title: CFO	(Print Name)  (Signature)
Date: 10/15/2024	Date: 11/29/23
	City of Ocala Electric Utility Account Number:
	566887 - 247157
Approved as to form and legality:	
William E. Sexton	
William E. Sexton, Esq.	
City Attorney	

Issued by: Michael Poucher, P.E. Electric Utility Director



P.O. Box 147018 Gainesville, FL 32614-7018

## HOMEOWNERS DECLARATIONS

## POLICY NUMBER W016573208

## THIS IS NOT A BILL

Renewal Issued On: 04/17/2024

Payment notice will be sent separately to: Mortgagee

Insured Aaron Melean 4344 SW 56TH PL OCALA, FL 34474 AGENCY FL7548
D.R. Horton
6320 CANOGA AVENUE, SUITE 500
WOODLAND HILL, CA 91367

PHONE NUMBER: (800) 676-5066

POLICY PERIOD: 04/18/2024 to 04/18/2025. Each period begins and ends at 12:01 AM standard time at the insured location.

INSURED LOCATION: 4344 SW 56TH PL OCALA, FL 34474

Coverage is provided where a premium or limit is shown for the coverage.

SECTION I - PROPERTY COVERAGE COVERAGE A - Dwelling	LIMIT \$425,000	SECTION II - LIABILITY COVERAGE COVERAGE E - Personal Liability	LIMIT \$300,000
COVERAGE B - Other Structures	\$8,500	Each Occurrence	•
COVERAGE C - Personal Property	\$212,500	COVERAGE F - Medical Payments to Others	\$5,000
COVERAGE D - Loss of Use	\$85,000	Each Person	

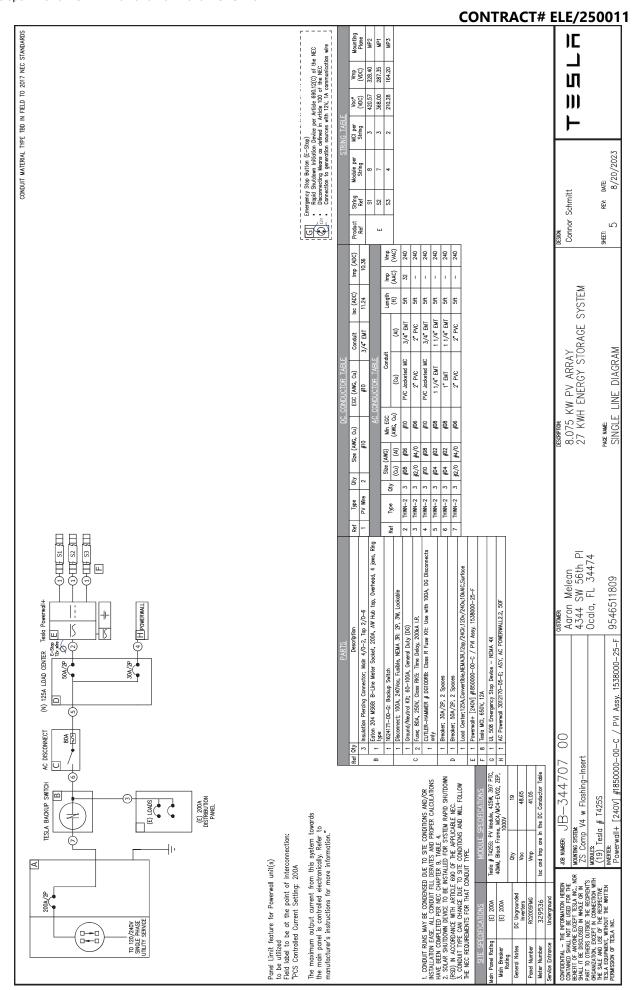
## **BREAKDOWN OF PREMIUM:**

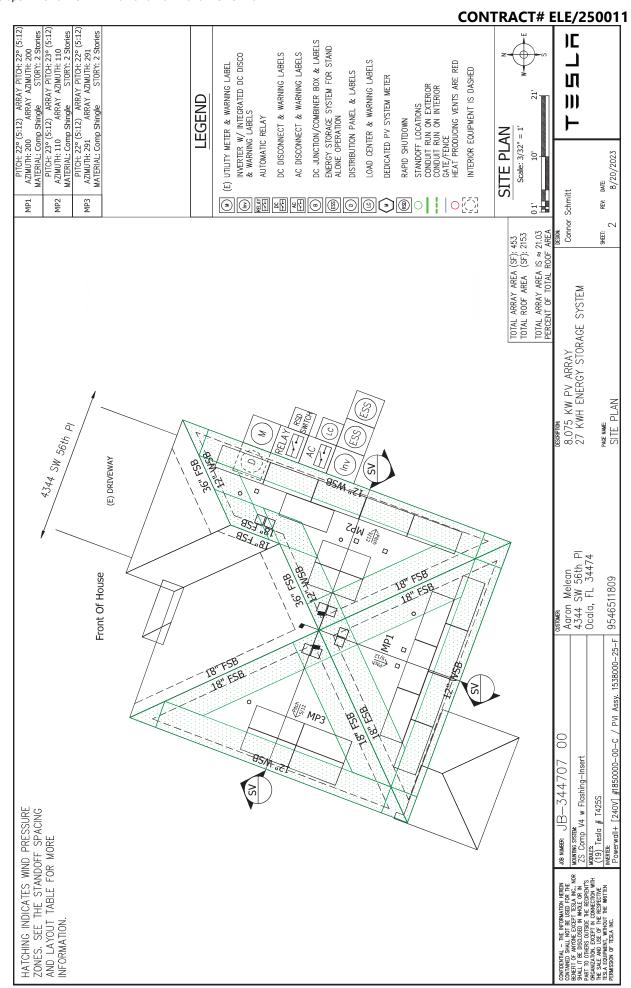
Charges	<u>Limit</u>	<u>Premium</u>
Section I and II Premium		\$1,965.00
Animal Liability Coverage		\$25.00
Catastrophic Ground Cover Collapse Coverage		Incl
Increased Replacement Cost on Dwelling		\$95.00
Limited Fungi, Wet or Dry Rot, or Bacteria Coverage	\$10,000/\$10,000	Incl
Loss Assessment Coverage	\$1,000	Incl
Loss of Use - Increased Limit		\$5.00
Ordinance or Law Coverage	25%	\$83.00
Personal Property Replacement Cost without Holdback		\$187.00
Emergency Management Preparedness and Assistance Trust Fund (EMPAT) Fee		\$2.00
Florida Insurance Guaranty Association (FIGA) Emergency Assessment Fee 2023		\$10.03
Managing General Agency (MGA) Fee		\$25.00
Surplus Contribution		\$100.30

<u>Credits</u>	<u>Premium</u>
Accredited Builder Discount	Incl
Age of Dwelling Credit	-\$867.00
Age of Insured Credit	-\$44.00
Age of Roof Credit	-\$215.00
Building Code Effectiveness Grading Schedule (BCEGS) Credit	Incl
Deductible Options	-\$126.00
Protective Devices Credit	-\$27.00
Residential Windstorm Loss Mitigation Devices Credit	Incl
Secured Community Credit	-\$78.00
Sinkhole Exclusion	Incl

Total Policy Premium: \$1,140.33

RP-HO-DEC (01/23) Page: 1





## CONTRACT# ELE/250011

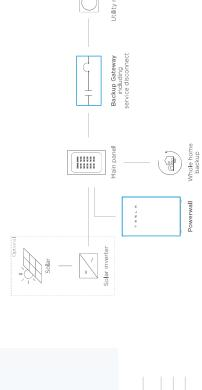
Utility meter

Backup Gateway

## TYPICAL SYSTEM LAYOUTS

POWERWALL

WHOLE HOME BACKUP



Powerwall's electrical interface provides a simple connection to any home or building. Its revolutionary compact design achieves market-leading energy density and is easy to install, enabling owners to quickly realize the benefits of reliable, clean power. battery pack provides energy storage for solar self-consumption Tesla Powerwall is a fully-integrated AC battery system for residential or light commercial use. Its rechargeable lithium-ion

9
ō
Ę.
0
Ĭ
$\overline{\bigcirc}$
SPE
S
Щ
ž
⊴
7
ō
Ľ.

Total Energy   Tota	PERFORMANCE SPECIFICATIONS	SATIONS	MECHANICAL SPECIFICATIONS	PECIFICATIONS
Split Phase	AC Voltage (Nominal)	120/240 V	Dimensions	1150 mm x 753 n
14 kWh   14 kWh   15 kWh   16 kWh   1	Feed-In Type	Split Phase		(45.3 in x 29.6 in
14kWh	Grid Frequency	Z1109	Weight	114 kg (251.5 lb
15.5 kWn <sup>1</sup> 5 kW (charge and discharge)  7 kW (charge and discharge)  5.6 kW (charge and discharge)  7.2 kW (charge and discharge)  88 - 106 A LRA <sup>7</sup> 10 kA  32 A  32 A  100%  4/- 10 adjustable  4/- 0.85  50 V  90%  10 years	Total Energy	14 kwh1	suondo filmunola	Hoor or wall mo
5 kW (charge and discharge) 7 kW (charge and discharge) 7.2 kVA (charge and discharge) 7.2 kVA (charge and discharge) 10 kA 32 A 32 A 100k 100k 100k 100k 100k 100k 100k 100	Usable Energy	15.5 kWh¹	"Dimensions and weight diff. Contact Tesla for additional	er slightly if manufactured by information.
7 kW (charge and discharge) 5.4 kW, (charge and discharge) 7.2 kW (charge and discharge) 10 kW 32 A 32 A 100k 4/ 1.0 adjustable 4/ 1.0 adjustable 5.0 V 90k 4	Real Power, max continuous	5 kW (charge and discharge)	_	753 mm (29,6 n)
5.8 kVA (charge and discharge) 7.2 kVA (charge and discharge) 88 - 106 A LRA** 10 kA 3.2 A 3.0 A 100% +/- 1.0 adjustable +/- 0.085 5.0 V 90%** 10 years	Real Power, peak (10s, off-grid/backup)			
7.2 kVA (charge and discharge) 88 - 106 ALRA* 10 kA 32 A 30 A 1000 +/- 1.0 adjustable +/- 0.85 50 V 90g*3	Apparent Power, max continuous	5.8 kVA (charge and discharge)		
88 - 106 A LRA? 10 kA 32 A 30 A 10 oz 4/- 1.0 adjustable 4/- 0.85 50 V 90%3 10 years	Apparent Power, peak (10s, off-grid/backup)	7.2 kVA (charge and discharge)		
10 kA 32 A 30 A 100% 4/-1.0 acjustable 4/-0.85 50 V 90% 3	Load Start Capability	88 - 106 A LRA?		
32 A 30 A 100% +/-1.0 acjustable +/-0.085 50 V 90% 3	Maximum Supply Fault Current	10 KA		
30 A 1000c +/-1.0 acjustable +/-0.85 50 V 90g.3	Maximum Output Fault Current	32 A		
100% +/-1.0 adjustable +/- 0.85 50 V 90%**	Overcurrent Protection Device	30 A		
+/-1.0 adjustable +/- 0.85 50 V 90%**	Imbalance for Split-Phase Loads	100%		
+/- 0.85 50 V 90&13 110 years	Power Factor Output Range	+/- 1.0 adjustable		
50 V 908/s 10 years	Power Factor Range (full-rated power)	+/- 0.85	o	G
90% <sup>13</sup> 10 years	Internal Battery DC Voltage	50 V		
10 years Operating Temperature	Round Trip Efficiency	\$1%06	ENVIRONMENT	AL SPECIFICATIO
	Warranty	10 years	Operating Temperature	-20°C to 50°C (-

# 'Values provided for 25°C (77°P), 3.3 kW charge, <sup>2</sup>Load start capability may vary. <sup>3</sup>AC to battery to AC, at beginning of life.

Grid Competion         Worldwide Compatibility           Emissions         FCC Part 15 class B, ICCS 003           Environmental         Roals Directive 2011/65/EU           Sessinic         ACT546, IEEE 695-2006 (1igh)	Certifications	UL 1642, UL 1741, UL 1741 SA, UL 1741 SB, UL 1973, UL 9540, IEEE 1547, UN 38.3
ntal	Grid Connection	Worldwide Compatibility
mental	Emissions	FCC Part 15 Class B, ICES 003
	Environmental	RoHS Directive 2011/65/EU
	Seismic	AC156, IEEE 695-2005 (high)

Dimensions Weight Mounting options	1150 mm × 753 mm × 147 mm
Neight Mounting options	(45.3 in x 29.6 in x 5.75 in) <sup>4</sup>
Mounting options	114 kg (251.3 lbs)*
	Floor or wall mount
Dimensions and weight offer algebilty for Contact Tedal for additional information.  Cale in C	Contact Tests for additional information.  Contact Tests for additional information.  Contact Tests for additional information.  (2.75 in
Ç.	(6.5.3)

PARTIAL HOME BACKUP

# ENVIRONMENTAL SPECIFICATIONS

Operating Temperature	-20°C to 50°C (-4°F to 122°F)?
Recommended Temperature	0°C to 30°C (32°F to 86°F)
Operating Humidity (RH)	Up to 100%, condensing
Storage Conditions	-20°C to 50°C (-49°F to 86°F) Up to 95% RH, non-condensing State of Energy (SoE): 25% initial
Maximum Elevation	3000 m (9843 ft)
Environment	Indoor and outdoor rated
Enclosure Type	NEMA SR
Ingress Rating	IP67 (Battery & Power Electronics) IP56 (Wiring Compartment)
Wet Location Rating	Yes
Noise Level @ 1m	< 40 dBA at 30°C (86°F)

Home loads

## CONTRACT# ELE/250011

## $\mathsf{POWER} \, \mathbb{W} \, \wedge \, \mathsf{L} \, \mathsf{L} \, + \,$

# PHOTOVOLTAIC (PV) AND BATTERY ENERGY STORAGE SYSTEM (BESS) SPECIFICATIONS

MECHANICAL SPECIFICATIONS

Battery Assembly 118 kg (2611b)

22 kg (49 lb) Floor or wall r

Decree of the Administration of the Control of the	00000	and the same	
Powerwall+ Model Number	1850000-xx-y	Total Weight	140 kg (31
Solar Assembly Model Number	1538000-xx-y	Battery Assembly	118 kg (26
Nominal Battery Energy	13.5 kWh¹	Solar Assembly	22 kg (49
Nominal Grid Voltage (Input / Output)	120/240 VAC	Mounting options	Floor or w
Grid Voltage Range	211.2 - 264 VAC		755 mm
Frequency	60 Hz		
Phase	240 VAC: 2W+N+GND	-	
Maximum Continuous Power On-Grid	7.6 kVA full sun / 5.8 kVA no sun		6
Maximum Continuous Power Off-Grid	9,6 kW full sun / 7 kW no sun		
Peak Off-Grid Power (10 s)	22 kW full sun / 10 kW no sun¹		
Maximum Continuous Current On-Grid	32 A output	<u> </u>	
Maximum Continuous Current Off-Grid	40 A output		
Load Start Capability	98 - 118 A LRA <sup>2</sup>		) }
PV Maximum Input Voltage	600 VDC	1596 mm	1)
PV DC Input Voltage Range	60 - 550 VDC		
PV DC MPPT Voltage Range	60 - 480 VDC		
MPPTs	4		
Input Connectors per MPPT	1-2-1-2		
Maximum Current per MPPT (I <sub>np.</sub> )	13 A <sup>3</sup>		
Maximum Short Circuit Current per MPPT (I <sub>sc</sub> )	17 A <sup>5</sup>		
Allowable DC/AC Ratio	1,7	_	
Overcurrent Protection Device	50 A breaker		- E
Maximum Supply Fault Current	10 k/\	ENVIRONMENTAL SPE	NI AL SP
Output Power Factor Rating	+/=0.9 to 14	Operating Temperature	ıre
Round Trip Efficiency	90%7.5	Recommended Temperature	perature
Solar Generation CEC Efficiency	97.5% at 208 V 98.0% at 240 V	Operating Humidity (RH)	(RH)
Customer Interface	Tesla Mobile App	storage conditions	
Internet Connectivity	Wi-Fi, Ethernet, Cellular LTE/46)*		
PV AC Metering	Revenue grade (+/-0,5%)	Maximum Elevation	
Protections	Integrated arc fault circuit interrupter (AFCI),	Environment Enclosure Type	
	PV Rapid Shutdown	Solar Assembly Ingress Rating	ss Rating
Warranty	10 years		

T = 5 L H

IE

Ш

]]]

NVIRONMENTAL SPECIFICATIONS

## COMPLIANCE INFORMATION

Powerwall+ is an integrated solar battery system that stores energy from solar production. Powerwall+ has two separate inverters, one for battery and one for solar, that are optimized to work together. Its integrated design and streamlined installation allow for simple connection to any home, and improved surge power capability brings whole home backup in a smaller package, smart system controls enable owners to customize system behavior to suit their.

POWERWALL+

TIBLI

A suite of application modes, including self-powered, time-based control, and backup modes

Wi-Fi, Ethernet, and LTE connectivity with easy over-the-air updates

Integrated battery, inverter, and system controller for a more compact install

KEY FEATURES

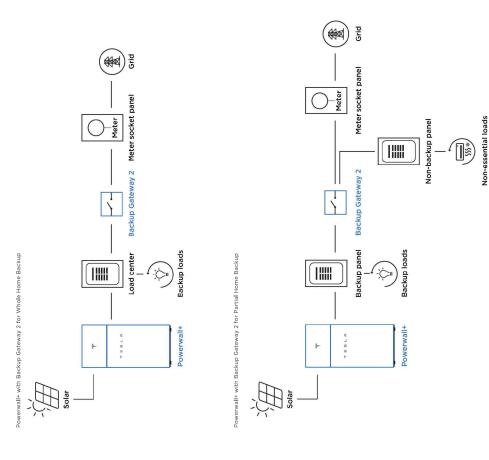
Noise Level @ 1 m

	1741 SB, UL 1998 (US), IEEE 1547, IEEE 1547.1
Battery Energy Storage System Certifications	UL 1642, UL 1741, UL 1741 PCS, UL 1741 SA, UL 1741 SB, UL 1973, UL 9540, IEEE 1547, IEEE 1547.1, UN 38.3
Grid Connection	United States
Emissions	FCC Part 15 Class B
Environmental	RoHS Directive 2011/65/EU
Seismic	AC156, IFFF 693-2005 (high)

- m	weighs an	
overage and signal	which	
overage	- bracket,	

	Š	ŏ
	0	3
2	-5	-0
5	-	8
	#	10
20	ž	2
	ĕ	3
5	à	D
	+	9
5	-	Ë
2	3	b
-	ā	FTS.
8	3	Ε'
<	ă	m
5	O.	in
3	£	Ω.
5	0	0
	9	rio .
	-	200
5	Ē	# #
2	*	70
3	ĕ.	± ≃
ń	X1 6	00
	ŏ =	. o o
	7 7	> 12
	# 2	2 2
recurry subject to retwork service coverage and signa	sight does not include the Powerwall+ bracket, which wikg (201b).	e may be de-rated at operating temperatures below 10° nan 43°C (109°F).

H II II I



Meter socket panel Utility Meter Meter socket panel Backup Switch Meter socket panel Backup Switch Load center Load center

SYSTEM LAYOUTS

Powerwall+

# Photovoltaic Module

T420S, T425S, and T430S

## Maximum Power

Our system requires up to 20 percent fewer modules to achieve the same power as a standard system. The module boasts a high conversion efficiency and a half-cell architecture that improves shade The Tesla module is one of the most powerful residential photovoltaic modules available. tolerance.

## Beautiful Solar

roof and close to each other for a blended aesthetic the all-black module connects easily with Tesla ZS with simple drop-in and precision quarter-turn Featuring our proprietary Zep Groove design, components to keep panels close to your connections.

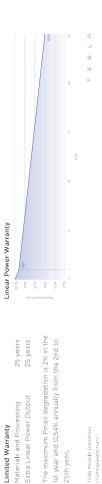
## Reliability

Tesla modules are subject to automotive-grade engineering scrutiny and quality assurance, far exceeding industry standards. Modules are certified to IEC / UL 61730 - 1, IEC / UL 61730 - 2 and IEC 61215.

## Module Specifications

aracteristics	
ctrical Ch	
Ē	

SIC   NOCT   SIC   NOCT	Power Class		T4	T420S	T425S	v		T430S	
Very Control Loading         420 mode)									
State   Stat	lest Method		SIC	NOC	S C	NOCI	SIC	NOC.	
Control   Coltrol   Colt	Max Power, P <sub>Max</sub> (W)		420	313.7	425	317.4	430	321.1	
Control   Cont	Open Circuit Voltage, Vor (	(A.	48,5	45,47	48,65	45,61	48,8	45,75	
Section   Sect	Short Circuit Current, I <sub>sc</sub> (A	0	11.16	9,02	11,24	60'6	11.32	9,15	
Findency (A)   19.25	Max Power Voltage, V <sub>Hr</sub> (V		40,90	38,08	41,05	38,22	41.20	38,36	
Tomperature Rating STO	Max Power Current, I <sub>vp</sub> (A)		10.27	8.24	10.36	8.3	10,44	8.37	
### Oct Only 10 - 12 C A MELS and State   10	Module Efficiency (%)		10	5,3	9,61			19,8	
Second   Control   Contr	STC				1000 W/m², 29	5°C, AM1,5			
Second Continued Continu	NOCT				800 W/m², 20°C, AMI.	5, wind speed 1m/s			
Figure 1	Mechanical Loading		ř	emperature Ratir	ng (STC)				
Part   Lond   Sigo Pa   106   Part	Front Side Test Load	6120 Pa   128 lb/ft <sup>2</sup>	1 5	mperature Coefficient	ofisc	+0.040% / °C			
10   10   10   10   10   10   10   10	Rear Side Test Load	5190 Pa   108 lb/ ft²	Te	nperature Coefficient	of V <sub>DC</sub>	-0.260%/°C		7	
Simple   S	Front Side Design Load	4080 Pa   85 lb/ft <sup>2</sup>	1 4	mperature Coefficient	of P <sub>stax</sub> (W)	-0,331% / °C	m OÞ	Y	
Signature   Sign	Rear Side Design Load	3460 Pa   72 lb/ft?						35 mm / 1.378 in	
Piece   Parameters   Let (e s. 42)   Piece   Piece   States   Piece	Hailstone Test	25 mm Hailstone at 23 i	n/s						
The first of the	Mechanical Paramet	ters		40 +/- 0,5 mm 1,57 +/- 0,020 in	<u>+</u>	1038 +/-2 m	nn   40,9 +/- 0,08 in	T	
Pieg. 3 doces	Cell Orientation	144 (6 x 24)							
Stands MC4 or EVC2   Stands MC4 or EVC2	Junction Box	IP68, 3 diodes							
Standbl MC4 or EVO2	Cable	4 mm²   12 AWG, 1400 mm   55.1 in.	Length			_I			
Start MRC class   Start MRC class	Connector	Staubli MC4 or EVO2				•		J-	
Eleck Anodazed Alamanum Alloy   25.3 kg 55.8 lb   25.4 kg 57.8 lb   25.4 kg 7.4 lb   25.4 kg 57.4 lb   25.4 kg 57.4 lb   25.4 kg 7.4	Glass	3.2 mm ARC Glass							
253 kg 15.5 lb 252 kg 15.5 lb 252 kg 15.5 lb 252 kg 4 kg 2 kg  -40°C up to +83°C  -40°C up to +40°C up  -50 kg 4 kg 7 kg 2 kg  -60 kg 4 kg 7 kg  -60 kg 4 kg  -60 kg 4 kg 7 kg  -60 kg 4 kg  -60 kg  -60 kg 4 kg  -60	Frame	Black Anodized Aluminum Alloy			u				
2004 min x 028 min x 40 min x 157 in min 18 24 in x 40 g in x 157 in min 18 24 in x 40 g in x 157 in min 18 24 in x 40 g in x 157 in min 18 24 in x 40 g in x 157 in min 18 24 in x 40 g in x 157 in min 18 24 in x 40 g in x 157 in min 18 27	Weight	25.3 kg   55.8 lb							
10°C up to +80°C  -0 /45 W  -0 /45 W	Dimension	2094 mm x 1038 mm x 40 mm 82.4 in x 40.9 in x 1.57 in				[		l	
-40°C up to +63°C  -0 /45 W  -0 0 A	Operation Paramete	ers				<u> </u>		<u> </u>	
- 0 / 5 W  - 1 / 3 %  - 1 / 2 %  - 20 A  - 4 / 3 %  - 4 / 3 %  - 5 / 4 / 2 / 2 / 2 / 2 / 2 / 2 / 2 / 2 / 2	Operational Temperature	-40°C up to +85°C			- 100d				
14/2 36  DC 1000 V (EC/LL)  Ing 20 A  457 +/-2**C  Class II  UL Type I or 2  Cut rett Vs. Voltage  Cut rett Vs	Power Output Tolerance	-0 /+5 W							
Ing 20 A  457 */-2**C  Class II  U. Type 1 or 2  U. Type 1 or 2  Dever vs. Voltage  Cut men 3xx in	Vor. & Isc Tolerance	+/- 3%							
Table   Cartest Val. Voltage   Cartest Val.	Max System Voltage	DC 1000 V (IEC/UL)				88	mm   38,7 in	+	•
Coltable	Max Series Fuse Rating	20 A							
ULType   or 2	NOCT	45,7 +/-2°C							•
UL Type   or 2   Power vs, Voltage   Control vs, Voltage   Contr	Safety Class	Class II						1	
Contract vs. Voltage	Fire Rating	UL Type 1 or 2			]				
	Current 12 Current 8 8 8 8 8 9 9 9 9 9 9 9 9 9 9 9 9 9 9	Cd time 257 Cd time 257 Co of time 200 o	l g	. Voltage	Cell femp 25°C    Soc W/m²	Current (A)	.Voltage	lecase	
		86 80 000		0 20 40 Website (V)	3	0 0	20 50 Voltage (V)	3 111	ΙE



Extra Linear Power Output Materials and Processing Limited Warranty

Festa Module Datasheet (TEPV-DS-0001-21)

25th year.

# Solar Shutdown Device 1 Technical Specifications

The Solar Shutdown Device is a Mid-Circuit Interrupter (MCI) and is part of the PV system rapid shutdown (RSD) function in accordance with Article 690 of the applicable NEC. When paired with Powerwall+ or Tesla Solar Inverter, solar array shutdown is initiated by any loss of AC power.

Electrical	Nominal Input DC Current Rating $(I_{\mbox{\tiny ME}})$	nt Rating (I <sub>MP</sub> )	12 A	
Specifications	Maximum Input Short Circuit Current (I <sub>sc</sub> )	cuit Current (I <sub>sc</sub> )	19 A	
	Maximum System Voltage (PVHCS)	e (PVHCS)	600 V DC	
RSD Module	Maximum Number of Devices per String	vices per String	ī,	
Performance	Control		Power Line Excitation	
	Passive State		Normally Open	
	Maximum Power Consumption	ption	7 W	
	Warranty		25 years	
Environmental	Ambient Temperature		-40°C to 50°C (-40°F to 122°F)	
Specifications	Storage Temperature		-30°C to 70°C (-22°F to 158°F)	
	Enclosure Rating		NEMA 4X / IP65	
Compliance	Certifications		UL 1741 PVRSE, UL 3741, PVRSA (Photovoltaic Rapid Shutdown Array)	
	RSD Initiation Method		PV System AC Breaker or Switch	
	Compatible Equipment		See Compatibility Table below	
Mechanical	Model Number	MCI-1		
Specifications	Electrical Connections	MC4 Connector	250 mm	
	Housing	Plastic		W0700
	Dimensions	125 mm x 150 mm x 22 mm (5 in x 6 in x 1 in)	650 mm 150 mm	-M8 Bolt
	Weight	350 g (0.77 lb)		Nail /
	Mounting Options	ZEP Home Run Clip M4 Screw (#10) M8 Bolt (5/16") Nail / Wood screw	22 mm	, de

# UL 3741 PV Hazard Control (and PVRSA) Compatibility

Tesla Solar Roof and Tesla/Zep ZS Arrays using the following modules are certified to UL 3741 and UL 1741 PVRSA when installed with Powerwall+ or Tesla Solar Inverter and Solar Shutdown Devices. See Powerwall+ / Tesla Solar Inverter Rapid Shutdown: Module Selection Based on PV Hazard Control System Listing for guidance on installing other modules.

Brand	Model	Required Solar Shutdown Devices
Tesla	Solar Roof V3	1 Solar Shutdown Device per 10 modules
Tesla	Tesla TxxxS (where xxx = $405$ to $450$ W, increments of 5) 1 Solar Shutdown Device per 3 modules Tesla TxxxH (where xxx = $395$ to $415$ W, increments of 5)	1 Solar Shutdown Device per 3 modules 1
Hanwha	Hanwha Q.PEAK DUO BLK-G5 or Q.PEAK DUO BLK-G6+	1 Solar Shutdown Device per 3 modules

Exception: Tesla solar modules installed in locations where the max Voc for three modules at low design temperatures exceeds 165 V shall be Imited to two modules between Solar Shutdown Devices.

January 31, 2023

## **Certificate Of Completion**

Envelope Id: 8B021CD722A349F0B5AB91314CECAF9E

Subject: FOR SIGNATURE: Net-Metering Agreement - Aaron Melean (ELE/250011)

Source Envelope:

Document Pages: 28 Signatures: 5 **Envelope Originator:** April Adolf

Certificate Pages: 5 Initials: 0

AutoNav: Enabled

**Envelopeld Stamping: Enabled** 

Time Zone: (UTC-05:00) Eastern Time (US & Canada)

110 SE Watula Avenue City Hall, Third Floor Ocala, FL 34471

> aadolf@ocalafl.gov IP Address: 216.255.240.104

> Sent: 10/3/2024 10:06:34 AM

Viewed: 10/15/2024 8:30:16 AM

Signed: 10/15/2024 8:30:52 AM

Sent: 10/15/2024 8:30:54 AM

Viewed: 10/15/2024 11:20:57 AM

Signed: 10/15/2024 11:21:57 AM

Sent: 10/15/2024 11:21:59 AM

Viewed: 10/15/2024 11:37:06 AM

Signed: 10/15/2024 11:37:17 AM

**Timestamp** 

Status: Completed

**Record Tracking** 

Location: DocuSign Status: Original Holder: April Adolf

10/3/2024 9:54:43 AM aadolf@ocalafl.gov

Security Appliance Status: Connected Pool: StateLocal

Storage Appliance Status: Connected Pool: City of Ocala - Procurement & Contracting Location: DocuSign

B07DCFC4E86E429...

William E. Sexton

Signature Adoption: Pre-selected Style

Signature Adoption: Pre-selected Style

Using IP Address: 216.255.240.104

Using IP Address: 216.255.240.104

**Signer Events** Signature **Timestamp** DocuSigned by

Signed by:

DocuSigned by:

**Status** 

Janice Mitchell

William E. Sexton wsexton@ocalafl.org City Attorney

City of Ocala

Security Level: Email, Account Authentication (None)

**Electronic Record and Signature Disclosure:** 

Not Offered via DocuSign

Janice Mitchell

imitchell@Ocalafl.org

City of Ocala

Security Level: Email, Account Authentication

(None)

**CFO** 

**Electronic Record and Signature Disclosure:** 

Accepted: 10/15/2024 11:20:57 AM

ID: 6c440ee0-3b18-4bff-8968-50eaad079939

Chris Gowder

chris.gowder@fmpa.com VP of IT/OT and System Ops

Security Level: Email, Account Authentication

(None)

087F58EBB34B474...

Signature Adoption: Uploaded Signature Image

Using IP Address: 65.131.240.49

**Electronic Record and Signature Disclosure:** 

Accepted: 10/15/2024 11:37:06 AM

**Intermediary Delivery Events** 

ID: d6623d8b-ca98-4c65-9c95-516489a4821d

In Person Signer Events Signature Timestamp **Editor Delivery Events Status Timestamp Agent Delivery Events Status** Timestamp

Certified Delivery Events	Status	Timestamp
Carbon Copy Events	Status	Timestamp
Witness Events	Signature	Timestamp
Notary Events	Signature	Timestamp
Envelope Summary Events	Status	Timestamps
Envelope Summary Events Envelope Sent	Status Hashed/Encrypted	<b>Timestamps</b> 10/3/2024 10:06:35 AM
•		•
Envelope Sent	Hashed/Encrypted	10/3/2024 10:06:35 AM
Envelope Sent Certified Delivered	Hashed/Encrypted Security Checked	10/3/2024 10:06:35 AM 10/15/2024 11:37:06 AM
Envelope Sent Certified Delivered Signing Complete	Hashed/Encrypted Security Checked Security Checked	10/3/2024 10:06:35 AM 10/15/2024 11:37:06 AM 10/15/2024 11:37:17 AM

## ELECTRONIC RECORD AND SIGNATURE DISCLOSURE

From time to time, City of Ocala - Procurement & Contracting (we, us or Company) may be required by law to provide to you certain written notices or disclosures. Described below are the terms and conditions for providing to you such notices and disclosures electronically through the DocuSign system. Please read the information below carefully and thoroughly, and if you can access this information electronically to your satisfaction and agree to this Electronic Record and Signature Disclosure (ERSD), please confirm your agreement by selecting the check-box next to 'I agree to use electronic records and signatures' before clicking 'CONTINUE' within the DocuSign system.

## **Getting paper copies**

At any time, you may request from us a paper copy of any record provided or made available electronically to you by us. You will have the ability to download and print documents we send to you through the DocuSign system during and immediately after the signing session and, if you elect to create a DocuSign account, you may access the documents for a limited period of time (usually 30 days) after such documents are first sent to you. After such time, if you wish for us to send you paper copies of any such documents from our office to you, you will be charged a \$0.00 per-page fee. You may request delivery of such paper copies from us by following the procedure described below.

## Withdrawing your consent

If you decide to receive notices and disclosures from us electronically, you may at any time change your mind and tell us that thereafter you want to receive required notices and disclosures only in paper format. How you must inform us of your decision to receive future notices and disclosure in paper format and withdraw your consent to receive notices and disclosures electronically is described below.

## Consequences of changing your mind

If you elect to receive required notices and disclosures only in paper format, it will slow the speed at which we can complete certain steps in transactions with you and delivering services to you because we will need first to send the required notices or disclosures to you in paper format, and then wait until we receive back from you your acknowledgment of your receipt of such paper notices or disclosures. Further, you will no longer be able to use the DocuSign system to receive required notices and consents electronically from us or to sign electronically documents from us.

## All notices and disclosures will be sent to you electronically

Unless you tell us otherwise in accordance with the procedures described herein, we will provide electronically to you through the DocuSign system all required notices, disclosures, authorizations, acknowledgements, and other documents that are required to be provided or made available to you during the course of our relationship with you. To reduce the chance of you inadvertently not receiving any notice or disclosure, we prefer to provide all of the required notices and disclosures to you by the same method and to the same address that you have given us. Thus, you can receive all the disclosures and notices electronically or in paper format through the paper mail delivery system. If you do not agree with this process, please let us know as described below. Please also see the paragraph immediately above that describes the consequences of your electing not to receive delivery of the notices and disclosures electronically from us.

## How to contact City of Ocala - Procurement & Contracting:

You may contact us to let us know of your changes as to how we may contact you electronically, to request paper copies of certain information from us, and to withdraw your prior consent to receive notices and disclosures electronically as follows:

To contact us by email send messages to: contracts@ocalafl.org

## To advise City of Ocala - Procurement & Contracting of your new email address

To let us know of a change in your email address where we should send notices and disclosures electronically to you, you must send an email message to us at contracts@ocalafl.org and in the body of such request you must state: your previous email address, your new email address. We do not require any other information from you to change your email address.

If you created a DocuSign account, you may update it with your new email address through your account preferences.

## To request paper copies from City of Ocala - Procurement & Contracting

To request delivery from us of paper copies of the notices and disclosures previously provided by us to you electronically, you must send us an email to contracts@ocalafl.org and in the body of such request you must state your email address, full name, mailing address, and telephone number. We will bill you for any fees at that time, if any.

## To withdraw your consent with City of Ocala - Procurement & Contracting

To inform us that you no longer wish to receive future notices and disclosures in electronic format you may:

i. decline to sign a document from within your signing session, and on the subsequent page, select the check-box indicating you wish to withdraw your consent, or you may;

ii. send us an email to contracts@ocalafl.org and in the body of such request you must state your email, full name, mailing address, and telephone number. We do not need any other information from you to withdraw consent.. The consequences of your withdrawing consent for online documents will be that transactions may take a longer time to process..

## Required hardware and software

The minimum system requirements for using the DocuSign system may change over time. The current system requirements are found here: <a href="https://support.docusign.com/guides/signer-guide-signing-system-requirements">https://support.docusign.com/guides/signer-guide-signing-system-requirements</a>.

## Acknowledging your access and consent to receive and sign documents electronically

To confirm to us that you can access this information electronically, which will be similar to other electronic notices and disclosures that we will provide to you, please confirm that you have read this ERSD, and (i) that you are able to print on paper or electronically save this ERSD for your future reference and access; or (ii) that you are able to email this ERSD to an email address where you will be able to print on paper or save it for your future reference and access. Further, if you consent to receiving notices and disclosures exclusively in electronic format as described herein, then select the check-box next to 'I agree to use electronic records and signatures' before clicking 'CONTINUE' within the DocuSign system.

By selecting the check-box next to 'I agree to use electronic records and signatures', you confirm that:

- You can access and read this Electronic Record and Signature Disclosure; and
- You can print on paper this Electronic Record and Signature Disclosure, or save or send this Electronic Record and Disclosure to a location where you can print it, for future reference and access; and
- Until or unless you notify City of Ocala Procurement & Contracting as described above, you consent to receive exclusively through electronic means all notices, disclosures, authorizations, acknowledgements, and other documents that are required to be provided or made available to you by City of Ocala Procurement & Contracting during the course of your relationship with City of Ocala Procurement & Contracting.